

## Hold Risk: Target: 12,40 € Successful restructuring (old: Buy) Medium

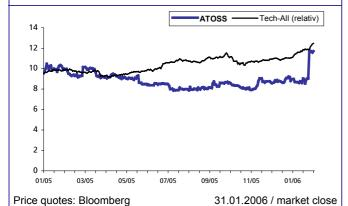
 Bloomberg:
 DE0005104400
 Price:
 11,70 €

 Reuters:
 AOFG.DE
 Tech-AS:
 858,17

 ISIN:
 AOF

 Internet:
 www.ATOSS.com

Internet: www.ATOSS.com
Segment: Prime Standard
Sector: Software/IT



Price High / Low 52 weeks: 12,40 € / 7,76 € Market capitalisation: 47,10 €m No. of shares: 4,03 million

Shareholders: Free float 40,0% Founders family 54,9% Own shares 5,1%

Calendar: Annual Report 2005 17.03.2006

**Analysis: SES Research** 

 Publication:
 01.02.2006

 Felix Ellmann (Analyst)
 +49-(0)40 309537-12

 Philipp von Bremen (Analyst)
 +49-(0)40 309537-28

## Institutional Client Contact: M.M.Warburg & CO

Institutional Client Contact: M.M.Warburg & CO						
Barbara C. Effler (Head of Equities)	+49-(0)40 3282-2636					
Institutional Equity Sales						
Rainer Jell (Head of Sales)	+49-(0)40 3282-2630					
Ann-Katrin Gross	+49-(0)40 3282-2635					
Dr. James F. Jackson	+49-(0)40 3282-2664					
Marina Konzog	+49-(0)40 3282-2669					
Wolf Mandt-Merck	+49-(0)40 3282-2666					
Dirk Rosenfelder	+49-(0)40 3282-2692					
Steffen Schier	+49-(0)40 3282-2665					
Andreas Wessel	+49-(0)40 3282-2663					
Sales Trading	40.40.40.000.000					
Gudrun Bolsen	+49-(0)40 3282-2679					
Oliver Merckel	+49-(0)40 3282-2634					
Tobias Rotthaler	+49-(0)40 3282-2701					
Thekla Struve	+49-(0)40 3282-2668					
Sales Assistance	40.40.40.000.000					
Wiebke Möller	+49-(0)40 3282-2703					
Kerstin Muthig	+49-(0)40 3282-2632					

On 31st January 2006, the ATOSS Software AG presented the preliminary figures for FY 2005. After the last fiscal year took a promising start for ATOSS, the sales in Q1 did keep below the level of the previous year due to structural difficulties in marketing and marketing (please read report 15.09.2005). In order to fight this development the company did invest strongly into the ongoing development of its products, into market access, and also into the existing sales team. Stabilization in marketing and an upturn of the market did arrive in Q4 and the sales total of 5,8 €m in that quarter was again clearly above the level of the previous quarters and of FY 04. The fact that the company was able to achieve an EBIT margin of c. 14% in Q4 underlines the quality of the growth, which was mainly supported by higher license revenues (+47% g-o-g Q3/2005) and higher hardware sales (+35% q-o-q).

According to statements made by the management, the upturn of business has continued over the first weeks of the new fiscal year, but the company does keep its rather conservative outlook for 2006. After ATOSS achieved an EBIT margin of just below 3% in the last fiscal year, the management now expects a "secure" EBIT-Marge of 5% for this year.

(continued on page 2)

End fiscal year	12/04	12/05e	12/06e	12/07e	CAGR	
Sales	21,8	20,4	21,4	23,2	2,1%	
Sales (old)	21,8	19,5	20,0	22,4		
Delta		4,7%	7,2%	3,7%		
EBITDA	2,1	1,2	2,3	3,1	13,9%	
Margin	9,67%	5,82%	10,84%	13,42%		
EBITDA (old)	2,1	0,4	1,2	2,6		
Delta		197,2%	93,6%	19,9%		
EBIT	1,2	0,6	1,5	2,2	21,2%	
Margin	5,63%	2,76%	6,84%	9,42%		
EBIT (old)	1,2	-0,4	0,4	1,7		
Delta		n.m.	266,5%	28,7%		
Net profit	0,9	0,5	1,0	1,3	13,4%	
Margin	4,02%	2,36%	4,64%	5,51%		
Net profit (old)	0,9	0,0	0,3	1,2		
Delta		n.m.	231,8%	6,6%		
EpS	0,22	0,12	0,24	0,31	13,2%	
EpS (old)	0,22	-0,01	0,08	0,31		
Delta		n.m.	205,7%	1,1%		
Dividend	0,11	5,50	0,10	0,13	4,5%	
Yield	0,94%	47,01%	0,84%	1,07%		
Dividend (old)	0,11	0,00	0,03	0,12		
Delta		n.m.	226,1%	4,5%		
EpS in €, all other in €m, Price: 11,70 €						
Price/Sales	2,18	2,33	2,22	2,05		
P/E	54,17	98,62	47,84	37,32		
EV/Sales	0,93	0,99	0,94	0,87		
EV/EBITDA	9,59	17,04	8,72	6,50		



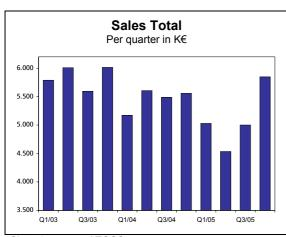


Chart 1; source: ATOSS

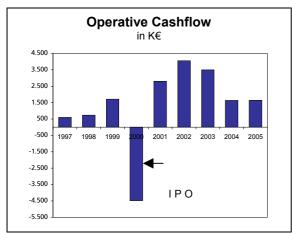


Chart 2; source: ATOSS

The EBIT margin being caused by cost effects already realised and also by the one-off revenue of 0,4 €m generated with the selling of the software product AENEIS to the company intellior AG (please see News-Flash of 23.12.2005).

The year 2005 is stamped by three major developments in particular: On one side the high expenditure for R&D, on the other side cost for the development of the market for mid-size enterprises and the enforcement of the sales team - and thirdly the temporary strong sales slump.

In the field of Research and Development the company spent a total of  $4,1\,\mbox{\ensuremath{\notroh}}\m$ 

We believe that ATOSS will continue to generate strongly positive cash flows in the future, which will finance and allow for the intended growth and investments.

With funds in a size of 27,8  $\in$ m (previous FY: 26,6  $\in$ m) the balance sheet is downright solid. The liquid funds are not entirely required for operations and are in our opinion dwarfing the achievement of an attractive equity return. For this reason we appreciate the management decision: at the AGM on 2nd May there will be a proposal for a special dividend of 5,50  $\in$  per share (please read News-Flash dated 24.01.2006). We assume that this proposal will be agreed upon. After the concluded distribution of around 22  $\in$ m, still around 6  $\in$ m liquid funds will remain with the company.

Due to the continuous technological developments ATOSS does have integrated solutions for all main customer groups, especially also for the small-and midsize enterprises, which are especially approached by the company's sales partners. ATOSS plans a further expansion of the market share by a broader customer basis and also by the acquisition of major orders in the premium segment.

Due to the fact that ATOSS was above our prognoses for sales and for the earnings in 2005, we believe that restructuring is at a faster pace than we had estimated so far and we have now adjusted our estimations accordingly.

The Bundesverband Informationswirtschaft, Telekommunikation und neue Medien e.V. (BITKOM) predicts a sales growth in the sector software of 5,0% up to a sales volume of 16,9 €bn. We assume that ATOSS will be able to keep up with this prognosis on the sales side in 2006. Such growth should be supported by the strongly upwarding business with smaller and midsize companies, employing staff up to 500 employees, but mainly by the business in the premium segment, in which the number of new customers was lightly higher than one year ago. Until the end of Q3, the new order business came by 64% from the existing clientele. In Q4 ATOSS has acquired more new customers, so that the ratio of new : existing customers went up to 40:60 (y-o-y: 56:44), remaining yet still below last year's level.

We consider a EBIT margin of just below 7% to be a realistic assumption for ATOSS in 2006 and we also believe that the company will be able to return to a double-digit margin level upon mid-term



view – such as proven quite impressively in Q4/2005 with a margin of 14%. The price development of the share is another positive issue – since November 2005 the share has gained almost 45% in value. We see the price target at 12,40 € and change our rating to HOLD, as the present share price is not very distant to the fair value

Disclaimer: The legal disclaimer as well as updated disclosures according to Section 34b of the German Securities Trading Act and German FinAnV on the security/securities analysed in this report can be found on internet pages at: http://www.mmwarburg.com/research/disclaimer/disclaimer.htm The disclaimer and disclosures provided are considered a part of this report and should be taken into account when making investment decisions based on this report.

Copyright: This work including all its parts is protected by copyright. Any use beyond the limits provided by copyright law without permission is prohibited and punishable. This applies, in particular, to reproductions, translations, microfilming, and storage and processing on electronic media of the entire content or parts thereof.